





CREATING A FUTURE WORTH LIVING

For people. Worldwide. Every day.

More than three decades of experience in
dialysis, innovative research, the global
leader in dialysis services and products –
that is Fresenius Medical Care.

Patients with kidney disease can now look ahead with much more confidence thanks to our innovative technologies and treatment concepts.

We give them a future, one that offers them the best-possible quality of life.

As a vertically integrated company, we cover the entire dialysis value chain. We use the increasing demand for modern dialysis methods to our advantage and work consistently to enhance the Company's growth. Our focus is on consistently implementing strategies that enable us to uphold and expand our technological leadership.

We take the highest medical standards as our benchmark. This is our commitment to our patients, our partners in the healthcare system and our investors, who trust in the reliable performance and the future of Fresenius Medical Care.

OPERATING DATA

in \$ M

in \$ M			
	2010	2009	Change
Selected key figures			
Net revenue	12,053	11,247	7 %
Earnings before interest and taxes, depreciation and amortization (EBITDA)	2,427	2,213	10 %
Earnings before interest and taxes (EBIT)	1,924	1,756	10 %
Net income ¹	979	891	10 %
Net cash flow	1,368	1,339	2 %
Free cash flow ²	861	777	11 %
Capital expenditure, net	507	562	-10 %
Acquisitions, net	618	136	354 %
Earnings per ordinary share in \$	3.25	2.99	9 %
Dividend per ordinary share³ in €	0.65	0.61	7 %
EBIT margin in %	16.0	15.6	-
Return on invested capital (ROIC) in %	8.8	8.5	

44.0

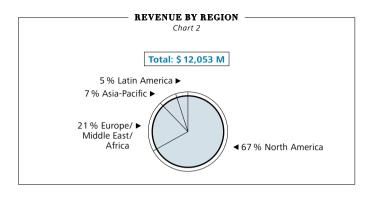
43.0

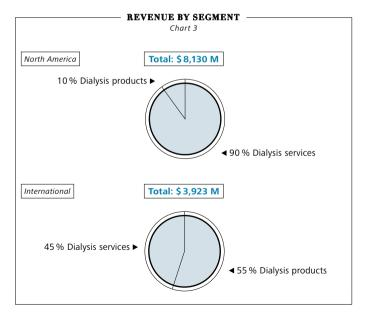
Equity to assets in %

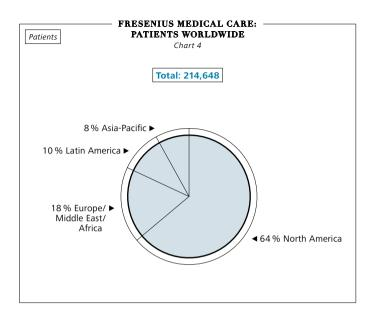
¹ Net income attributable to Fresenius Medical Care AG & Co. KGaA.

² Before acquisitions and dividends.

³ 2010: Proposal to be approved by the Annual General Meeting on May 12, 2011.







Number FRESENIUS MEDICAL CARE: CLINICS WORLDWIDE Table 5			
	2010	2009	Change
North America	1,823	1,784	2 %
Europe/Middle East/Africa	499	435	15 %
Latin America	193	191	1 %
Asia-Pacific	242	143	69 %
TOTAL	2,757	2,553	8%

DIALYSIS SERVICES —					
Patients	WORLDWIDE 2	2010			
	Chart 6				
Total: 2.029 M					
North America	Fresenius Medical Care		137,689		
	DaVita		125,000		
	Dialysis Clinics Inc.	13,500			
Europe	Fresenius Medical Care	38,061			
	Kuratorium für Heimdialyse	18,500			
	Diaverum	13,000			
Asia-Pacific	Fresenius Medical Care	16,427			
	Showai-Kai	<u>7,</u> 200			
	Zenjin-Kai	4,200			
Latin America	Fresenius Medical Care	22,471			
	Baxter	8,400			
	Diaverum	3,500			
	<u> </u>				

Source: Based on company statements and estimates.

MARKET POSITION IN MAJOR PRODUCT GROUPS 2010 Table 7			
	Rank 1	Rank 2	Rank 3
Dialyzers	Fresenius Medical Care	Gambro	Nipro
Dialysis machines	Fresenius Medical Care	Gambro	Nikkiso
Hemodialysis concentrates	Fresenius Medical Care	Fuso	Gambro
Bloodlines	Fresenius Medical Care	Gambro	Kawasumi
Peritoneal dialysis products	Baxter	Fresenius Medical Care	Gambro

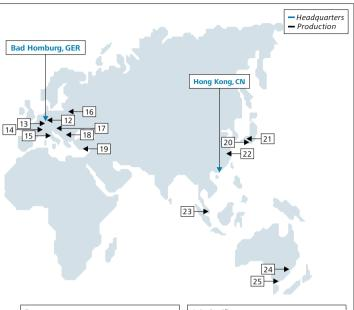
Source: Based on company statements and estimates.

MAJOR LOCATIONS Chart 8 Waltham, US 05 09 10 America Waltham, US Regional headquarters North America 01 Ogden, US Dialyzers 07 Reynosa, MX Tubing systems 02 Walnut Creek, US Dialysis machines 08 Guadalajara, MX Dialysis solutions 03 Toledo, US Hemodialysis concentrate 09 Santafé de Bogotá, CO Dialysis solutions 04 Livingston, US Hemodialysis concentrate 10 Jaguariúna, BR Dialysis machines

11 Pilar, AR Hemodialysis concentrate

05 Montreal, CA Hemodialysis concentrate

06 Irving, US Hemodialysis concentrate



irc	

Bad Homburg, GER Company headquarters

- 12 Schweinfurt, GER Dialysis machines
- 13 St. Wendel, GER Dialyzers
- 14 L'Arbresle, FR Dialyzers & dialysis solutions
- 15 Cremona, IT Tubing systems
- 16 Borisov, BY Dialyzers & tubing systems
- 17 Krems, AT Adsorber
- 18 Vrsac, SRB Dialyzers & dialysis solutions
- 19 Antalya, TR Adsorber

Asia-Pacific

Hong Kong, CN Regional headquarters Asia-Pacific

- 20 Inukai, JP Dialyzers
- 21 Buzen, JP Dialyzers
- 22 Jiangsu, CN Tubing systems
- 23 Coremed, MY Dialyzers
- 24 Smithfield, AU Hemodialysis concentrate
- 25 Victoria, AU Dialysis chairs

73,452 employees worldwide

OVER 40 production sites worldwide

214,648 patients worldwide

2,757 clinics worldwide

ABOUT 31.7 MILLION

dialysis treatments worldwide

Fresenius Medical Care is the world's largest integrated provider of products and services for individuals undergoing dialysis because of chronic kidney failure, a condition that affects more than two million individuals worldwide.

Fresenius Medical Care is also the world's leading provider of dialysis products such as hemodialysis machines, dialyzers and related disposable products. Fresenius Medical Care is listed on the Frankfurt Stock Exchange (FME, FME3) and the New York Stock Exchange (FMS, FMS/P).

MAY 4

Report on the first quarter 2011

MAY 12

Annual General Meeting

Frankfurt am Main

MAY 13

Payment of dividend subject to the approval of the Annual General Meeting

AUGUST 2

Report on the second quarter 2011

NOVEMBER 2

Report on the third quarter 2011

Imprint Subject to change

Fresenius Medical Care AG & Co. KGaA
Registered seat and commercial register: Hof an der Saale (Germany), HRB 4019
Chairman of the Supervisory Board: Dr. Gerd Krick
General partner: Fresenius Medical Care Management AG
Registered seat and commercial register: Hof an der Saale (Germany), HRB 3894
Management Board: Dr. Ben J. Lipps (Chairman), Roberto Fusté,
Dr. Emanuele Gatti, Rice Powell, Michael Brosnan, Dr. Rainer Runte, Kent Wanzek
Chairman of the Supervisory Board: Dr. Ulf M. Schneider

FRESENIUS MEDICAL CARE

61346 Bad Homburg v.d.H., Germany Tel. + 49 6172 609 0 www.fmc-ag.com

Investor Relations Tel. + 49 6172 609 25 25 Fax + 49 6172 609 23 01 E-Mail: ir@fmc-ag.com

Corporate Communications Tel. + 49 6172 609 23 02 Fax + 49 6172 609 22 94 E-Mail: pr@fmc-ag.com